LED Area Light LOT-AL-40-15/LOT-AL-60-15

LOT-AL-80-15/ LOT-AL-100-15





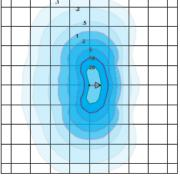
LED Architectural Walkway Fixture

LOT-AL-40-15/LOT-AL-60-15 LOT-AL-80-15/ LOT-AL-100-15

Product Number	LOT-AL-40-15/LOT-AL-60-15/LOT-AL-80-15/LOT-AL-100-15
Lumen Output	5,460 - 8,060 - 10,660 - 13,260
Wattage	40W - 60W - 80W - 100W
Lumen Efficacy	>130
ССТ	3000K - 4000K - 5000K
Beam Angle	T2VS = Type II Very Short T5VS = Type V Very Short
Input Voltage	UNV = Universal 120-277 VAC HV = 347 VAC & 480 VAC
IP Rating	IP65
LED Driver	UL/CUL Listed Constant Current

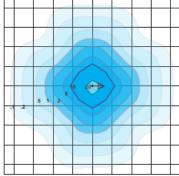
DISTRIBUTION

Certification



LED-PT-710-P-T2S-100-850-UN\

Light Loss Factor = 1.00 Total Lamp Lumens = 13267.9 Maximum Calculated Value = 26.91 Fo Arrangement: Single Horizontal Beam Angle (50%): 138.5* vertical Beam Angle (50%): 79.8*

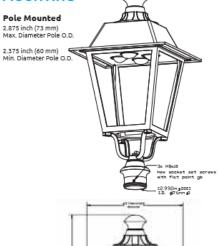


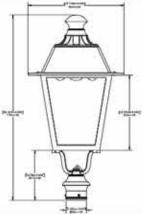
Type V Very Short - T5VS

Scale: 1 Mesh = 10 Ft. Light Loss Factor = 1.00 Total Lamp Lumens = 13268.3 MH = 10.00 Ft, Tilt = 0 Degrees Maximum Calculated Value= 20.96 Fc Arrangement: Single Horizontal Beam Angle (50%): 135.0* Vertical Beam Angle (50%): 95.3*

MOUNTING Pole Mounted 2.875 inch (73 mm)

ETL, FCC, IES, DLC, LEDLF, RoHS, IDA





Product Description

The LOT-AL-40-15 series is an energy efficient lighting option for neighborhoods, commercial walking areas, public gardens, and outdoor malls. This light offers excellent light quality, durable IP65 rated waterproof housing, with UL Listed Class I drivers. The high-temperature-resistant, high-borosilicate glass optical lens provides long-term high transmittance. Optional sensors available such as motion sensor and dimmer. This architectural walkway fixture comes with a 5-year manufacturer warranty and has a lifetime of over 50,000 hours.



www.Lightingoftomorrow.com 1 - 800 - 538 - 4446